1, 2, or 3Ø – Linear AC Power Source

500VA 20-5,000 Hz

1Ø → 0-338V_{L-N} 2Ø → 0-600V_{L-I}

3Ø --→ 0-338VL-N / 585VL-L

Standard Features:

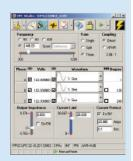
- Advanced Linear Amplifiers Provide Very Low Voltage Distortion, no Switching Noise, Fast Voltage and Current Slew Rates, Exceptionally Low Output Impedance and High Peak Current Capability
- 1, 2, or 3 Phase Output Form selectable from front panel or bus command
- 20 to 5,000 Hz. Full Power Bandwidth Operation – 5Hz to 50KHz small signal bandwidth, 3dB at 10% of full voltage
- Precision Voltage Programming 0.05% with Continuous Self-Calibration (CSC) engaged
- · True-RMS Metering of Volts, Amps, and Power
- GPIB (IEEE-488.2) or RS-232 Interface
- Waveform Library Arbitrary Waveform Generator
- Up to 99 Programs with Associated Transients for Static and Dynamic Test Applications
- UPC Studio Software Suite

Available Options:

- T-versions include internal transformer assembly for higher voltage ranges
- Programmable Output Impedance
- · Harmonic Analysis and Waveform Synthesis
- Peak Inrush Capture and Waveform Analysis (Available on models with UPC3 controller)
- UPC Test Manager Software

UPC Manager Software Suite Master the Power of the Wave!

UPC Manager Software gives you the tools necessary to quickly and easily operate your AC Power Source. With our graphical interface control all areas of your AC Power Source testing with simple presets, user prompts, test sequences, test plans and custom reports.





Model 305AMX

As a member of Pacific Power's AMX-Series popular family of high performance Linear AC Power Sources, the 305AMX offers the same low output voltage noise and distortion, ease of installation, and high AC waveform fidelity as found in all of Pacific Power's Linear AC Power Sources. Control and operational features provide a high degree of versatility and ease of use for applications ranging from simple, manually controlled frequency conversion to harmonic testing and sophisticated programmable transient simulation.

ACTEST POWER

All 305AMX and 305AMXT models are equipped with a powerful micro-controller with the ability to operate as a fully integrated test system. This enables a variety of power conditions and transients to be applied to the device under test while metering and analyzing all output performance parameters. For higher power requirements, refer to the AMX & ASX series catalog.

FREQUENCY/VOLTAGE CONVERSION

The 305AMX is an excellent source of stable AC Voltage over the frequency range of 20 to 5,000 Hz (Direct Coupled Range) or 45 to 5,000 Hz (Transformer Coupled AMXT models) when using the high-end UPC-32 controller. Also available in 1,200 Hz maximum output frequency when using UPC3 or Manual controller. The output frequency is quartz-crystal stabilized. Output voltages up to 270V $_{\rm LL}$ in split phase mode and 234V $_{\rm LL}$ in three phase mode are available on the 305AMX model and up to 600V $_{\rm LL}$ in three phase mode on the 305AMXT model.

PHASE CONVERSION

With the ability to provide either single or two phase output, the 308AMX is a good choice to conver one-phase line voltage into precisely controlled split (two-phase) or three-phase output power.

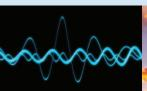
UPC SERIES CONTROLLER

Three controller models are available in both manual and programmable control version. All controllers provide manual operation from the front panel. Programmable Controllers may be operated from the front panel or from a remote interface via RS 232 or GPIB.

The Leader in AC Power Technology

An early pioneer in the development solid-state power conversion equipment, Pacific Power Source continues to develop, manufacture, and market both linear and high-performance PWM AC Power Sources. Pacific Power Source's reputation as a market and technology leader is best demonstrated by its continuing investments in both research and development and world-wide customer support. With corporate owned offices in the United States, Germany, the United Kingdom, and China, local personalized support is always available.

















FREQUENCY CONVERSION AEROSPACE R & D MILITARY MANUFACTURING CUSTOM



Output Ratings

305AMX

Rated Power (VA) ¹	Coupling Mode	Form ²	Output Voltage ³ V _{RMS} Max (L-N/L-L)	Current ⁴ (A _{RMS})	Frequency Range	Input Power	Unit Height In/mm/U	Unit Weight (Lbs/Kg)
500	Direct	1Ø/2Ø 3Ø	135/270 135/234	4/2 1.3/Ø	20-5000	1Ø 47-63Hz	5.25/133/3U	60/27

305AMXT

Rated Power (VA) ¹	Coupling Mode	Form ²	Output Voltage ³ V _{RMS} Max (L-N/L-L)	Current ⁴ (A _{RMS})	Frequency Range	Input Power	Unit Height In/mm/U	Unit Weight (Lbs/Kg)
	Direct	1Ø/2Ø 3Ø	135/270 135/234	4/2 1.3/Ø	20-5000			
500	Transformer 1.5:1	1Ø/2Ø 3Ø	202/404 202/350	2.6/1.3 1.0/Ø	45-5000	1Ø 47-63Hz	5.25/133/3U	75/34
	Transformer 2.0:1	1Ø/2Ø 3Ø	270/540 270/468	2/1 0.75/Ø	45-5000			
	Transformer 2.5:1	1Ø/2Ø 3Ø	338/600 338/585	1.6/0.8 0.6/Ø	45-5000			

NOTES:

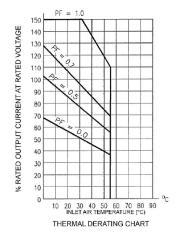
- 1. Rated output power is based on a combination of nominal output voltage, rated current and load power factor. Values stated represent the maximum capabilities of a given model. Consult factory for assistance in determining specific unit capabilities as they might apply to your application.
- 2. Unit is operable as single phase with dual range capability or 3 phase. Output voltage range and 1/2/3 conversions are selected by front panel or bus commands.
- 3. Vmax is output voltage with nominal input and full rated load applied.
- ${\bf 4.\,Available\,current\,will\,vary\,with\,output\,voltage\,and\,power\,factor.\,Current\,shown\,is\,per\,phase.}$

AMX Power Source Specifications (PF = 1.0, $V_{out} > 25\%$ F.S.)						
Output Frequency	Line Regulation	Load Regulation	Output Distortion	Ripple and Noise	Response Time	
Full Power 20-5,000 Hz Direct Coupled 45-5,000 Hz Transformer Coupled	0.1% max for a ±10% line change	Direct Coupled Ranges: 0.25% 20 to 2,000 Hz. 0.50% 2,000 to 5,000 Hz. Improves to less than 0.03% with external sense and CSC enabled. Transformer Coupled Ranges: 1:5:12% 2:0:1 4% 2:5:15%	0.1%THD _{AVG} 45 to 1,000 Hz 0.25%THD _{AVG} 20 to 5,000 Hz	-/2dK	5 μsec typ. For step load change. Small signal bandwidth = 5 Hz to 40 KHz	

Input Power Requirements (47-63 Hz) 110VAC 120VAC 220VAC 230VAC 240VAC Input Voltage ±10% ±10% ±10% ±10% ±10% 14A_{RMS} 13A_{RMS} $7A_{\rm RMS}$ Input Current $6A_{\rm RMS}$ $7A_{RMS}$ Recommended 20A 20A 15A 15A 15A Input service

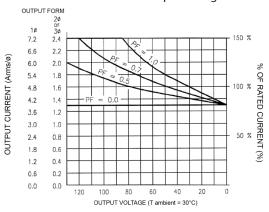
Thermal and Power Factor Rating Curves

Rated Continuous Load Current as a Function of Ambient Temperature and Power Factor and Output Voltage at Nominal Input Line.



THERMAL RATING -AC CURRENT RMS

Short tem overloads to 150% of rated current are permitted. Operating time before thermal shutdown or circuit breaker trip varies from seconds to several minutes depending upon line and temperature conditions.



POWER FACTOR DERATING CHART 305AMX

OUTPUT VOLTAGE-AC VOLTS RMS

Short term overloads to 150% are permitted. Operating time before thermal shutdown or circuit breaker trip varies from seconds to several minutes depending upon line and temperature conditions.



Total Control, Metering, and Analysis of AC Power-Simple, Intuitive Operation

The UPC Controller is a highly versatile one, two, or three phase oscillator/signal generator designed to control any of Pacific Power's AC Power Sources. Three controller models, UPC-3M, UPC-3, or UPC-32 are offered. To use the full 5KHz power bandwidth of the 305AMX or 305AMXT, the UPC-32 controller is required.

Using the front panel keyboard and display, all controller models provide for selection of power source output mode, coupling, voltage, and frequency. Selecting the correct UPC controller for a given application varies with your test requirement, desired features, and price.

Both the UPC-3 and UPC-32 Controllers are available with either RS-232 or GPIB remote interface. Commands are structured in accordance with SCPI (Standard Commands for Programmable

Controlle	er Mo	dels


Controller Models			
UPC-3M	UPC-3	UPC-32	
1Ø, 2Ø, & 3Ø	1Ø, 2Ø, & 3Ø	1Ø, 2Ø, & 3Ø	
Sine	Sine + 21 Editable	Sine + 15 Editable	
NO	YES, 50 Steps	YES, 99 Steps	
NO	99 Programs	99 Programs	
YES	YES	YES	
YES	YES	YES	
NO	YES, 0 to 359°	YES, 0 to 359°	
YES	YES	YES	
NONE NONE	RS-232 GPIB	GPIB RS-232	
NO	OPTIONAL	OPTIONAL	
NO	OPTIONAL	OPTIONAL	
NO	OPTIONAL	NO	
NO	NO	OPTIONAL	
NO	NO	OPTIONAL	
	1Ø, 2Ø, & 3Ø Sine NO NO YES YES NO YES NONE NONE NO NO NO NO	1Ø, 2Ø, & 3Ø 1Ø, 2Ø, & 3Ø Sine Sine + 21 Editable NO YES, 50 Steps NO 99 Programs YES YES YES YES NO YES, 0 to 359° YES YES NONE RS-232 NONE GPIB NO OPTIONAL NO OPTIONAL NO OPTIONAL NO NO	

External Inputs/Outputs

Analog Auxilary Input	Each phase is algebraically summed with UPC waveform and amplified 25X to the direct coupled output. $\pm 10 \text{Vpk}$ (20Vpk-pk). One input per phase, $\mathcal{Z}_\text{IN} = 600~\Omega$
AM-Amplitude Modulation	± 10 Vdc (20Vpk-pk) modulates the output voltage $\pm 100\%$ One input per phase. Z $_{\rm IN}=600~\Omega$
Sync Outputs Zero Crossing	Positive Zero Crossing (0°) of Phase A analog output
Transient Trigger	Pulse at the start of a transient event. (UPC-32 only)
Transient Pedestal	TTL True when a transient is in progress
Output Clock	UPC-3, TTL level pulse rate varies with output frequency UPC-32, TTL level 1024 x output frequency

Waveform Control

Waveform Synthesis (/HAS Option)	Creates waveform by entering magnitude as % of fundamental and specified phase angle for 2nd through the 51st harmonic
Waveform Analysis (/HAS Option)	Reports waveform harmonic content and phase angle relative to the fundamental for the 2nd through the 51st harmonic as Total, Odd, and Even harmonic distortion



Output Control Specifications

	output control specifications					
	l	JPC-3M/UPC-3	UPC-32			
Frequency	Range	20-1,200Hz	20-5,000Hz ⁽¹⁾			
	Resolution	Resolution 4 Significant Digits				
	Accuracy	Accuracy ±0.01% of full scale				
Voltage	Range (I-n)	0 - 1	150/375			
	Resolution	0.1V	/ 0.5V			
	Accuracy 0.5% of full scale (CSC Disabled) ±0.05% referenced to Internal Meter (CSC Enabled)					
DI AI -	Range	0	2500			
Phase Angle	narige	0	359°			
ØB and ØC relative to ØA	Resolution	±				
3	_					
3	Resolution	± 15.00 -150Hz, ± 0.5° 15.00 - 300 Hz, ± 1° 15.00 - 600 Hz, ± 2°	1°			
ØB and ØC relative to ØA	Resolution Accuracy	± 15.00 -150Hz, ± 0.5° 15.00 -300 Hz, ± 1° 15.00 - 600 Hz, ± 2° 15.00 - 1,200Hz, ± 3° 1Ø = 0 -60A _{RMS}	1° ±0.5°			

(1) Full power output limited to 1=5,000 Hz in AMX models

	Output Metering				
	U	PC-3M/UPC-3	UPC-32		
Voltmeter	Range	0-354 V _{L-N}	, 708V _{L-L}		
True V _{RMS} each phase	Resolution 0.1V front panel				
phase	Accuracy	±0.2% F.S plus Cal ref.	50-500Hz, \pm 0.25% of rdg. \pm 0.1% F.S. 20-5,000 Hz, \pm 0.5% F.S.		
Ammeter	Range	$1\emptyset = 60A_{RMS'} 3\emptyset$	$ \emptyset = 20A_{RMS} $		
True A _{RMS} and Apk each phase	Resolution	0.01A from	nt panel		
	Accuracy	±0.2% F.S plus Cal ref.	±0.25% of rdg. 50-500Hz, ± 0.1% F.S. 20-5,000 Hz, ± 0.5% F.S.		
Power Meter	Range $1\% = 21,240/\%$ (W or VA), $3\% = 7,080/\%$ (W or VA)				
True Watts and Volt-Amps each	Resolution 1.0 Watt or VA front panel				
phase	Accuracy ± 1% full range				
Power Factor	Resolution	Calculated and di digits following th			
Ratio: kW _{mtr} /kVA _{mtr}	Accuracy	± 1 % ful	ll range		
Crest Factor Ratio: Apk/A	Resolution Calculated and displayed to three digits following the decimal point.				
Natio. Apr. A _{RMS}	Accuracy	± 1 % ful	ll range		
Freq. Display	Range	15.00 -1,200 Hz	20.00-5,000Hz		
	Resolution	100.0-999	99 Hz, 0.01 Hz 9.9 Hz, 0.1 Hz 00 Hz, 1 Hz		
	Accuracy	± 0.01%	í full range		







General/Environmental

Temperature	Operating: 0° to 55° C Storage: -10 ° to 70° C
Humidity	0 - 95%, Non-condensing
Cooling	Front and side forced air intake (100 CFM) with rear exhaust.
Altitude	Operating: 6,500 Ft (1,981m) Storage: 40,000 Ft (12,192 m)
Heat Dissipation	500BTU/ hr (Full kW Load)
Audible Noise	65 dba Max @ 1 Meter
Agency Approvals	Safety UL 61010 -1 EN 61010 -1 EMC EN 61326 -1

Mec	hanical	Spe	cific	ations
IVICC	i iui iicui	JPC	CITIC	utions

Height	305AMX: 3U (5.25", 133mm)			
Depth	305AMX: 23" (584mm) (Approx. from front panel to the rear of chassis.)			
Weight	305AMX: 60 lbs (27kg) 305AMXT: 75 lbs (34kg)			
Mounting	Standard 19" rack (483mm). Cabinet options available.			
	Hardware Options			
/S	RS232 Interface. 38.4kbps, (Standard on UPC-3)			
/G	GPIB Interface, IEEE-488.2. (Standard on UPC-32)			
/M7073	Safety Interlock Normally Open Contacts			
/M99413	Safety Interlock Normally Closed Contacts			
/MXXXXX	Other factory specified modification			

Protection and Safety

Hardware	Over-current, short circuit, over-temperature
Programmable Current Limit	A single RMS programmed, average responding, value is provided for all phases. Limits current by reducing output voltage.
Programmable Current Protect	Allows the power source to operate in "constant voltage" mode, interrupting output when specified current protect limit is exceeded.

Software/Firmware Options

301tware/Tilliware options			
/Prog-Z	Programmable Output Impedance (not available with UPCxM)		
/HAS	Harmonic Analysis and Synthesis (not available with UPCxM)		
/IR	In-Rush Meter. Capture and view peak in-rush current values via front panel or remote interface (UPC-3 only).		
Test MGR	UPC Test Manager License: Create, edit, and execute Test sequences and reports. Ordered as separate line Item		
Test SEQ	Avionics test sequences; DO-160, ABD-0100, ABD-0100 (A350), Ordered as separate line item. Requires Test' Manager License.		

Ordering Information

Model	Controller	Options	T-Ratio (305AMXT Only)	Input Voltage (V _{IN})
☐ 305AMX ☐ 305AMXT	UPC-3M UPC-3 UPC-32	See List Above	Ratio 1.5:1 Ratio 2.0:1 Ratio 2.5:1	☐ 110VAC ± 10% ☐ 120VAC ± 10% ☐ 220VAC ± 10% ☐ 230VAC ±10% ☐ 240VAC ±10%

Available Models

With Manual Controller

305AMX-UPC3M 305AMXT-UPC3M

With Programmable Controller

305AMX-UPC3 305AMXT-UPC3 305AMXT-UPC32

Order Example

305AMXT-UPC32, T= 2.0:1, V_{IN}: 120VAC

- 500VA, 3-Phase, AC Power Source with optional transformer and UPC-32 programmable controller.
- Standard GPIB Interface
- 2.0:1 Transformer Ratio
- 120VAC, 1 Phase Input Voltage

Typical Delivery Items

- AC Power Source
- English Manuals (AC Source and Controller)
- UPC Studio Software (Download)

 UPC International adviced Marketing and Automatical Adviced Marketing and Adviced Marketing and Automatical Adviced Marketing and Automat
- UPC Interactive LabVIEWTM Libraries (Download)
- Compliance Certificate with Test data
- CE Conformity Document (CE Models)



17692 Fitch, Irvine, CA 92614 USA Phone: +1 949.251.1800 Fax: +1 949.756.0756

Toll Free: 800.854.2433 E-mail: sales@pacificpower.com www.pacificpower.com